A.D.M. COLLEGE FOR WOMEN

(AUTONOMOUS)

Nationally Accredited with "A" Grade by NAAC – 4th cycle (Affiliated to Bharathidasan University, Thiruchirappalli)
No.1, College Road, Velippalayam,
Nagapattinam – 611 001, Tamil Nadu, India

Controller of Examinations

ANNUAL REPORT

2023 - 24

TABLE OF CONTENTS

- Introduction
- Important events &dates
- Students Compliances / Grievances
- Outcome of special supplementary Examinations
- Results
- Graduation Outcome
- New Initiatives

Introduction

Proper measures have been taken to update the curriculum which meets the current trends and needs. The COE office is responsible to conduct and evaluate the performance of the students. The annual exam schedule that includes all the activities related with examinations is prepared. It follows the timeliness as per schedule and execute the work in team with utmost precision and fairness without allowing malpractice of any type. The evaluation is done in two phases, namely, Continuous Internal Assessment (CIA) and Semester Examination (SE). The CIA marks are entered through the student portal and transferred to the exam software. The semester examinations are conducted twice a year in November and April in a well planned manner. Central Valuation is followed for correcting the answer scripts. As soon as the papers are corrected, the examiners can straight away give the marks for entering into the software. The results are verified by a team of staff members and published in the award committee meeting. Transparency is available after publishing the results. Supplementary examinations are conducted for students those who are failed in one subject after completing all the six semesters. The provisional format is sent to the University for getting the provisional as well as the degree certificates.

1mportant events & dates

D 4 1	Dates			
Particulars Particulars Particulars Particulars	Odd Semester	Even Semester		
Important Notifications and Last Dates for Examination Fees Payment without fine UG & PG (Regular)	12.09.2023	13.02.2024		
Examination Fees Payment with fine UG & PG (Regular)	19.09.2023	26.02.2024		
Submission of Syllabus, SQL, question paper pattern & Model question paper for each course / Question Bank blueprint model for Question bank by Departments	27.07.2023	20.12.2023		
Online registration for Semester Examination	11.10.2023	15.03.2024		
(Software)	to	to		
	20.10.2023	25.03.2024		
CIA Submission	30.10.2023	26.04.2024		
Semester Examinations	1.11.2023	22.04.2024		
	to	То		
	18.11.2023	06.05.2024		
Practical Examination	18.10.2023	22.03.2024		
	to	to		
	21.10.2023	02.04.2024		
Project				
Central Valuation Dates	15.11.2023	29.04.2024		
	to	to		
	28.11.2023	08.05.2024		
Declaration of Results	30.11.2023	15.05.2024		
Issue of Revaluation and Re-totaling application	16.12.2023	25.05.2024		
Supplementary Examination		20.06.2024		

Students Compliances / Grievances

Particulars	Odd Semester	Even Semester
No. of grievances including Revaluation	<mark>7</mark>	<mark>2</mark>
Revaluation leading to change in marks	<mark>4</mark>	1

Outcome of special supplementary Examinations

	No. Appeared	No. passed	Pass %
U.G.	22	19	86.36
P.G.	01	01	100.00

Results

Overall Results:

	ODD SEMESTER					
	No. Appeared	No. passed Pass				
UG	1434	1195	83.34%			
PG	188	183	97.34%			

	EVEN SEMESTER					
	No. Appeared No. passed Pas					
UG	1461	1271	87.00%			
PG	184	179	97.28%			

ODD Semester Results: Programme-wise

MATOR	20	23 Batc	h	2022 Batch			2021 Batch		
MAJOR	students appeared	Pass	I Semester	students appeared	Pass	III Semester	students appeared	Pass	V Semester
B. A. History	37	16	43.24%	32	20	62.50%	37	28	75.68%
B. A. Economics	28	13	46.43%	34	18	52.94%	37	19	51.35%
B. Com	53	44	83.02%	65	55	84.62%	65	61	93.85%
B. Sc. Mathematics	17	16	94.12%	34	33	97.06%	42	38	90.48%
B. Sc. Chemistry	33	26	78.79%	36	32	88.89%	38	31	81.58%
B. Sc. Zoology	31	19	61.29%	42	27	64.29%	33	28	84.85%
B. Sc. Biochemistry	9	4	44.44%	20	20	100.00%	10	9	90.00%
B. Sc. Physics	8	7	87.50%	13	11	84.62%	7	6	85.71%
B. Sc. Computer Science	45	38	84.44%	24	24	100.00%	35	35	100.00%
B. Sc. Information Technology	31	20	64.52%	-	-	-	-	-	-
B. Com (Section A)	54	46	85.19%	52	44	82.69%	58	56	96.56%
B. Com (Section B)	44	33	75.00%	-	-	-	-	-	-
BBA	48	32	66.67%	39	32	82.05%	38	31	81.58%
BCA	36	31	86.11%	24	23	95.83%	9	8	88.89%
B. A. Tamil	15	9	60.00%	24	17	70.83%	16	14	87.50%
B. A. English	18	17	94.44%	16	13	81.25%	25	25	100.00%
B. Sc. Geology	7	7	100.00%	-	-	-	2	2	100.00%
B. Voc Marine	7	7	100.00%	14	14	100.00%	6	6	100.00%
B. Voc Software	12	9	75.00%	16	13	81.25%	2	2	100.00%
B. Sc. Botany	8	6	75.00%	-	-	-	-	-	-
M. A. Economics	16	16	100.00%	5	4	80.00%	-	-	-
M. Com	22	22	100.00%	13	12	92.31%	-	-	-
M. Sc. Mathematics	25	24	96.00%	29	28	96.55%	-	-	-
M. Sc. Chemistry	4	3	75.00%	9	9	100.00%	-	-	-
M. Sc. Computer Science	17	17	100.00%	8	8	100.00%	-	-	-
M. Sc. Zoology	8	8	100.00%	16	16	100.00%	-	-	-
M. Sc. Physics	4	4	100.00%	8	8	100.00%	-	-	-
M.A. History	4	4	100.00%	0	0	0	-	-	-

EVEN Semester Results: Programme-wise

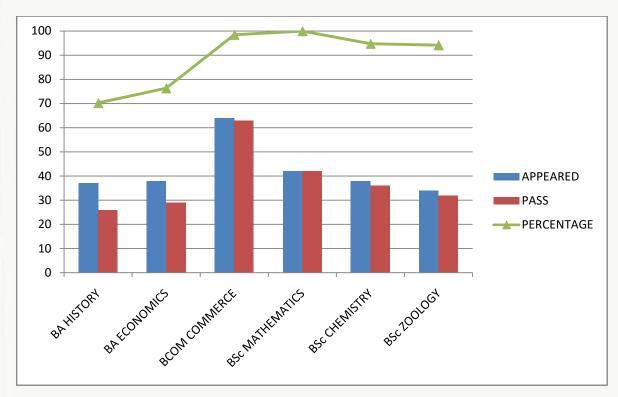
	2023 Batch			2022 Batch			2021 Batch		
MAJOR	students appeared	Pass	II Semester	students appeared	Pass	IV Semester	students appeared	Pass	VI Semester
B. A. History	33	14	46.67%	31	19	61.29%	36	26	78.79%
B. A. Economics	26	15	57.69%	33	26	78.79%	37	28	87.50%
B. Com	54	49	90.74%	66	64	96.97%	64	63	98.44%
B. Sc. Mathematics	17	16	94.12%	33	33	100%	41	41	100%
B. Sc. Chemistry	32	27	84.38%	37	27	72.97%	38	38	100%
B. Sc. Zoology	30	26	86.67%	40	34	85.00%	33	33	100%
B. Sc. Biochemistry	8	7	87.50%	20	18	90.00%	10	10	100%
B. Sc. Physics	8	4	50.00%	13	9	69.23%	7	6	85.71%
B. Sc. Computer Science	44	43	97.73%	24	24	100%	35	35	100%
B. Sc. Information Technology	26	22	84.62%	-	-	-	-	-	-
B. Com (Section A)	54	51	94.44%	50	49	100%	57	50	87.72%
B. Com (Section B)	43	30	69.77%	-	-	-	-	-	-
BBA	48	31	65.96%	39	37	94.87%	37	26	70.27%
BCA	36	36	100%	24	24	100%	9	6	66.67%
B. A. Tamil	15	14	100%	24	17	70.83%	16	16	100%
B. A. English	18	18	100%	16	15	93.75%	26	26	100%
B. Sc. Geology	6	4	66.67%	-	-	-	2	2	100%
B. Voc Marine	7	7	100%	14	14	100%	6	6	100%
B. Voc Software	12	10	83.33%	16	16	100%	2	2	100%
B. Sc. Botany	8	7	87.50%	-	-	-	-	-	-
M. A. Economics	15	12	80.00%	4	4	100.00%	-	-	-
M. Com	21	21	100.00%	13	12	92.31%	-	-	-
M. Sc. Mathematics	24	24	100.00%	29	28	96.55%	-	-	-
M. Sc. Chemistry	4	4	100.00%	9	9	100.00%	-	-	-
M. Sc. Computer Science	17	17	100.00%	8	8	100.00%	-	-	-
M. Sc. Zoology	8	8	100.00%	16	16	100.00%	-	-	-
M. Sc. Physics	4	4	100.00%	8	8	100.00%	-	-	-
M.A. History	4	4	100.00%	-	-	-	-	-	-

Year	DEGREE	Total Appeared	Total Passed	Pass Percentage
2021	UG	462	422	91.34%
2022	PG	87	86	98.85%
	TOTAL	549	508	92.53%

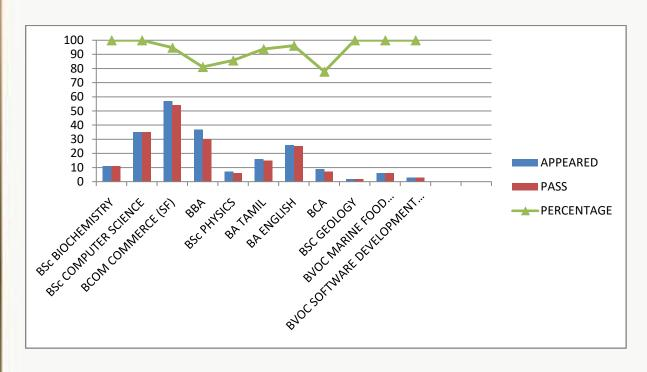
Year	DEGREE	No of	No. of students passed in				
		Outstanding 90 - 100 %	- XO = XU UU -		Good 60 - 69.99 %	Above Avg 50 - 59.99%	
2021	UG	28	77	171	127	19	
2022	PG	10	41	29	6	0	
	TOTAL	38	118	200	133	19	

Cumulative Percentage Chart

2021 - 2024 Batch - UG AIDED

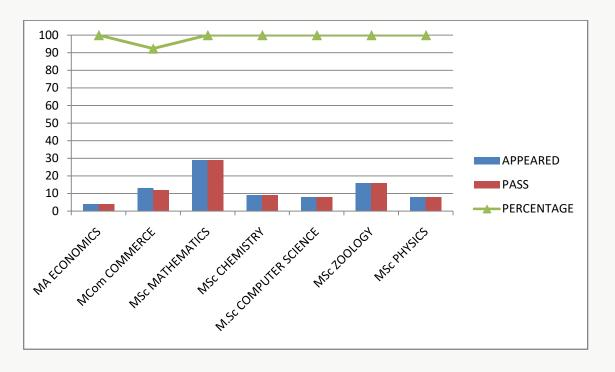


SELF FINANCING



2022 - 2024 Batch - PG

AIDED & SF



Autonomous Rank List

The Candidates Named below have secured the ranks mentioned against their names in the UNDERGRADUATE Programmes.

The Total Marks were taken into account for finding the ranks of the students. In the case of candidates who reappeared in any subject, only the First Examination marks have been taken into account. Also, marks secured by the students in their regular Examinations were only considered for arriving at the total marks and ranking the candidates.

UG

ROLLNO	NAME	CGPA	(%)	RANK
BA	HISTORY			
21UH002	KAMALAVIKASHINI K R	7.45	69.45	1
21UH018	BRINTHA S	7.20	66.86	2
BA	ECONOMICS			
21UE006	ANBU BARATHY S	8.69	81.54	1
21UE029	DHARANI A	7.86	73.18	2
BCOM	COMMERCE			
21UC003	ANUPRIYA A	8.48	78.86	1
21UC001	FATHIMA NASIRA M	8.40	78.00	2
BSc	MATHEMATICS			
21UM022	SOUNDARYA.K	9.76	93.75	1
21UM030	SUJIDHA . R	9.73	92.16	2
BSc	CHEMISTRY			
21UCH027	IVETHAA SRI.S	9.30	87.68	1
21UCH024	MANJULA.S	9.28	87.72	2
BSc	ZOOLOGY			
21UZ017	AFRA FASILA . A	9.17	85.59	1
21UZ020	RAMADEVI . S	9.12	84.81	2

BSc	BIO CHEMISTRY			
21UB101	NAFEELA ASMIN .A	8.34	81.45	1
21UB113	SWETHA.M	8.27	78.81	2
BSc	COMPUTER SCIENCE			
21UCS138	SAFRIN.N	8.95	84.91	1
21UCS137	MADHUMITHA.D	8.71	82.66	2
21UBA105	AYISHA MAHRIFA . H	8.71	82.04	1
21UBA131	FAZEELA . R	8.23	76.36	2
BSc	PHYSICS			
21UP105	ROHINI. K	9.43	89.27	1
21UP104	JASMINE. L	8.77	81.68	2
BA	TAMIL			
21UTA101	SOWNDARIYA . R	7.96	75.04	1
21UTA104	SANTHIYA . S	7.85	72.95	2
BA	ENGLISH			
21UEN104	MAHESWARI. U	7.73	71.50	1
21UEN114	AHALYA . A	7.50	70.18	2
21UCA105	SEETHA . S	8.26	76.91	1
21UCA103	DHEEPIKA . N	8.08	77.79	2
BVOC	MARINE FOOD PROCESSING AND			
BVOC	PRESERVATION TECHNOLOGY			
21VZ009	RAGAVI.M	9.77	92.12	1
21VZ006	RESHYA.S	9.52	89.76	2

ROLLNO	NAME	CGPA	(%)	RANK
MA	ECONOMICS			
22PAE003	SATHIYA . S	8.44	78.90	1
22PAE002	AJITHA . V	8.16	76.60	2
MCom	COMMERCE			
22PC005	PRIYA .C	8.29	76.75	1
22PC012	JAYA PRIYA P	8.17	75.55	2
MSc	MATHEMATICS			
22PSM009	AISHWARYA.M.S	9.69	92.45	1
22PSM017	SNEKA.K	9.51	89.95	2
MSc	CHEMISTRY			
22PSC105	SVEHA M	8.69	83.50	1
22PSC106	BHAKYALAKSHMI.M	8.64	82.70	2
MSc	COMPUTER SCIENCE			
22PCS104	PUNITHA . V	8.79	80.09	1
22PCS107	BHUVANESWARI . R	8.74	80.40	2
MSc	ZOOLOGY			
22PSZ102	VINOTHINI R	9.22	88.20	1
22PSZ117	OVIYA N	9.06	85.45	2
MSc	PHYSICS			
22PSP107	SUMITHRA K	8.64	81.10	1
22PSP102	AARTHI M	8.37	78.10	2

New Initiatives

- The Credits earned through MOOC/SWAYAM courses are included in the Cumulative Mark Statement.
- Online feedback is collected through the student portal to know the performance of the staff (Sample enclosed)



• CIA schedule is provided so that the faculty can upload the CIA components of the students from time to time for both odd and even semesters. This enables the faculty to know the level of understanding of the students. (Format enclosed)

Continuous Internal Assessment (CIA)

CIA	ODD Semester	Even Semester	
Midterm C1	2 nd week of September	Last week of February	
	(before 15 th September)	C1 - 75 Marks	
	C1 - 75 Marks		
Model C2	Last Week of October	1 st week of April	
	C2 - 75 Marks	(before 10 th April)	
		C2- 75 Marks	
Assignment	Before last week of July	Before last week of January	
	Before last week of August	Before last week of February	
	Before last week of September	Before last week of March	
Seminar	Second Week of October	Second Week of March	
	S1 – 2 Marks	S1 – 2 Marks	
Quiz	1 st week of September	Last week of February	
	Q1 – 5 Marks	Q1 – 5 Marks	
	1 st week of October	Last week of March	
	Q2 – 5 Marks	Q2 – 5 Marks	

• Certain modification are made in the Continuous Internal Assessment as given below

		CIA-25	CIA-15	CIA-10
Components		Amendment UG/PG	Amendment UG/PG	Amendment UG/PG
Two tests (Mid Term and Model-Average Retest for Genuine Reasons)	-	C1+C2 = Convert 15 marks	C1+C2 = Convert 9 marks	C1+C2 = Convert 6 marks
Assignment/Group Activity	-	3 marks	3 marks	2 marks
Seminar	-	2 marks	2 mark	1 mark
Quiz/ Group Discussion etc.,	-	Q1+Q2 = Convert 5 marks	Q1+Q2 = Convert 1 marks	Q1+Q2 = Convert 1 mark
Total	-	25 marks	15 marks	10 marks

• The student's data are collected through Google forms to upload in the student portal. (Sample from enclosed)

Questions

Responses 772



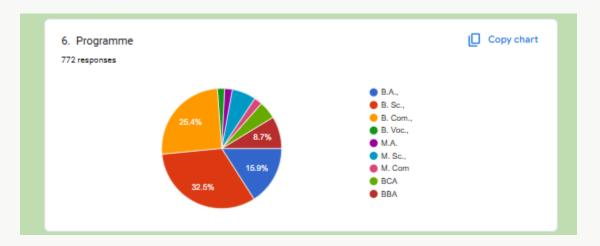
Settings



A.D.M. COLLEGE FOR WOMEN

Nationally Accredited with "A" Grade by NAAC - 4th Cycle (Affiliated to Bharathidasan University, Thiruchirappalli) No.1, College Road, Velippalayam, Nagapattinam – 611 001, Tamil Nadu, India

STUDENTS DETAILS - 2024 BATCH - I YEAR - UG & PG B I U © X Controller of Examinations E-Mail - coe@adjadmc.ac.in		
Short answer text		
2. Email Address (again) * Short answer text		
3. Student's Register Number * Long answer text		
4. Student's Name(initial last) - refer your 12th mark statement) * Short answer text		



- Student registration is over in NAD –ABC portal. The other documents uploading process is going on.
- Value added and Extra credit courses are revised according to the need of the present trend. List as below

Extra Credits (UG)

Courses	Credits	Semester	Marks
Extra Credit Courses I	2	I	100
Extra Credit Courses II	2	II	100
Add on courses [SSIP]	2	III	-
Mini Project / Internship	2	IV	100
Value added course I	2	V	100
Value added Course II	2	VI	100
Total	12		
Over all credits earned-	140(Mandatory)	+12=152 credits	S

Note: Advanced learners can opt MOOC courses and self-learning courses of their interest and offered by the respective Departments.

Extra Credit Courses (PG)

Courses	Credits	Semester	Marks
MOOC course	Min. 2 credits	I to IV	
Self-Learning course	2 credits	II & III	100

VALUE ADDED COURSES

UG V Seme		
S. No	COURSES	SUBJECT
1.	History	Introduction to Civil Services
2.	Economics	Economics of Insurance
3.	Commerce	Disaster Management
4.	Mathematics	Programming in R Language
5.	Chemistry	Business Skills for Chemists
6.	Zoology	Aquarium Fish Keeping
7.	Biochemistry	Laboratory Safety Rules
8.	Computer Science & BCA	Multimedia Technology
9.	BBA	Goods and Services Tax (GST)
10.	Physics	Everyday Physics
11.	Tamil	சிந்தனயை யல்
12.	English	Objective English for Competitive Examinations
13.	Geology	Field Geology
UG VI Seme	ester (Multidisciplinary)	
S. No	COURSES	SUBJECT
1.	History	Introduction to Civil Services
2.	Economics	Basics of Economics
3.	Commerce	E- Banking
4.	Mathematics	Statistical Programming using SPSS
5.	Chemistry	Chemistry in Every Day life
6.	Zoology	Value Added Sea Food Preparation
7.	Biochemistry	Home care Management
8.	Computer Science & BCA	Desktop Publishing
9.	BBA	E - Business
10.	Physics	Renewable Resources and Application of Solar Energy
11.	Tamil	ஊடகவி யல்
12.	English	Objective English for Competitive Examinations
13.	Geology	Spatial Modelling
14.	B. Voc. Marine	Azolla Cultivation